Working Smart in the CM/ECF World 3rd Circuit Judicial Conference April 2008

David Nuffer U.S. Magistrate Judge

Table of Contents

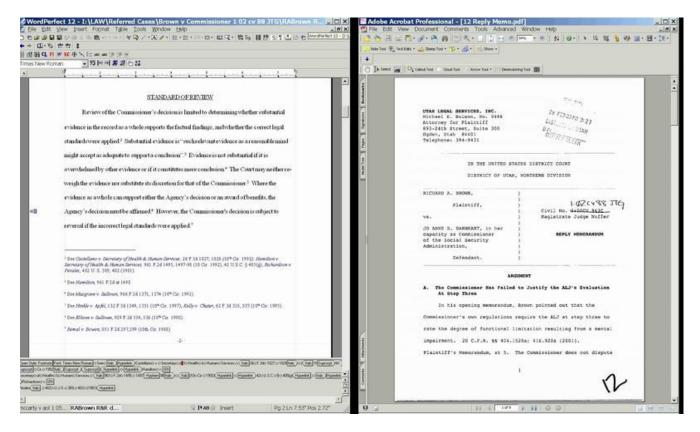
Multiple Monitors or Large Monitors	1
Use the Power of Adobe Acrobat	4
Downloading documents from CM/ECF	4
Searching PDF Documents	5
Copy and Paste from a PDF document into a Word Processor	7
Annotate PDF Documents (in Acrobat Standard or Professional)	8
Touch Up Text (in Acrobat Standard or Professional)	10
Know the Types of PDF Documents	11
Convert Image PDF to Text PDF (in Acrobat Standard or Professional)	12
Save a PDF document in RTF format	13
WordPerfect X3 Opens PDF Files	14
E-Research	15
To copy short segments from Westlaw	15
Downloading and Annotating Entire Cases	
Create Documents in the Best Way	
Use Hyperlinks to Cited Authorities	
Use Tables of Contents in Long Documents	
Make Bookmarks for Exhibits and Show the Bookmarks Panel	
Use Document-To-Document Hyperlinks	
Use PDF Conversion to Preserve Links	
How it Looks from the Chambers Point of View	
Summary NEF	
The Motions Report	
Select All the Right Forms of Relief	
Clearly Identify Exhibits	30

This document contains colored text and hyperlinks. Download it at http://www.utd.uscourts.gov/judges/nuffer_resources.htm

Multiple Monitors or Large Monitors

Fundamental to the ability to work effectively in the electronic world is an *electronic desktop*. In the paper world, we work on a large desk to be able to work with many items at once. In the electronic world, a *large virtual desktop enables us to work simultaneously with many electronic sources* of information while we do our work, which may include electronic composition, analysis and communication.

Research has demonstrated that multiple and large monitors increase productivity and reduce errors significantly in all users, sophisticated or not. For those with less developed technical skills large monitors are more effective than multiple monitors.¹

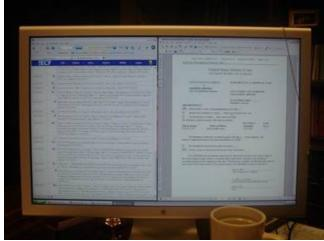


Word Perfect document

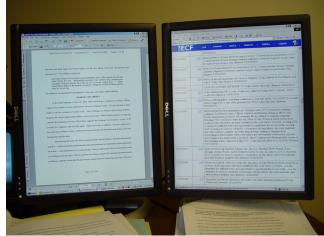
Adobe Acrobat document (from CM/ECF)

Multiple monitors or large monitors allow view of many source documents (Westlaw, Lexis, PACER, CM/ECF, PDF files) while composing other documents (Word or WordPerfect or CM/ECF). Multiple documents from the same application may be viewed side-by-side. Copying and pasting between screens or windows is possible because all monitors are connected to the same computer. (If using multiple monitors, it is best to use identical displays.)

¹ Gregg Keizer, "Bigger is Better in Monitors – To a Point," Computerworld March 10, 2008, reporting research by James A. Anderson, Ph.D., F.I.C.A., at the University of Utah in 2003 and 2007. Papers available from David Nuffer.



a large display, showing two windows



two monitors side by side, rotated

Operating systems since Windows 98 permit creation of a large "virtual display" which spans several physical monitors, if the computer has a video display hardware which can drive two monitors.

The capability to have two displays is built into most laptop computers (control panel at right).

The dual display features are regulated in the Display Properties control panel, Settings Tab.



Microsoft help pages describe how to use multiple displays:

Turn on dual monitor support

How to Enable Multiple Display Support Using Windows 98

<u>HOW TO: Set Up and Troubleshoot Multiple Monitors in Windows 2000</u> (This article includes information on installing multiple display adapters.)

HOW TO: Configure and Use Multiple Monitors in Windows XP

In many desktop computers, it is possible to use **two standard display adapters** to drive dual monitors to create a large integrated desktop.

Hardware Requirements for Multiple Display Support in Windows 98 Hardware Requirements for Multiple-Display Support in Windows XP

Many manufacturers supply **single slot display adapters with two heads** (cable connections) which support two monitors on each card. More than one can be used in one computer to drive more than two displays.

<u>NVIDIA</u> <u>ATI</u> (use keyword "dual display" to search products) <u>Matrox</u>

Many display adapters are able to use **special software which permits** <u>rotation of displays</u>. A rotated flat panel allows the user to "page through" documents and see an entire page at a time on the virtual desktop. The user's experience with electronic documents then resembles use of paper on a physical desktop.

NVIDIA software ATI software

Dell Laptops with the ATI Mobility Radeon X300 video card have the ability to rotate an external monitor or, if you have a docking station, two monitors may be rotated. <u>Instructions</u>

This page can be found at http://www.utd.uscourts.gov/documents/Dual_monitors.html



Use the Power of Adobe Acrobat

Downloading documents from CM/ECF

δEC	CF <u>c</u> ivil → Cr	i <u>m</u> inal ▼	<u>Q</u> uery	Reports	Utilities
Document	: Selection Menu				
			Multiple	Document	s
Select the	document you wish to vie	ew.			
Part	Description				
<u>1</u>	Main Document	11 pages			
2	Exhibit A - Retail Experts Consulting v. Premium Retail Servs.	6 pages			
<u>3</u>	Exhibit B - Flying J, Inc. v. TA Operating Co.	16 pages			
4	Exhibit C - A.M. ex rel. Conservator v. Burr	3 pages			
View Al	I or Download All] 36 pages			

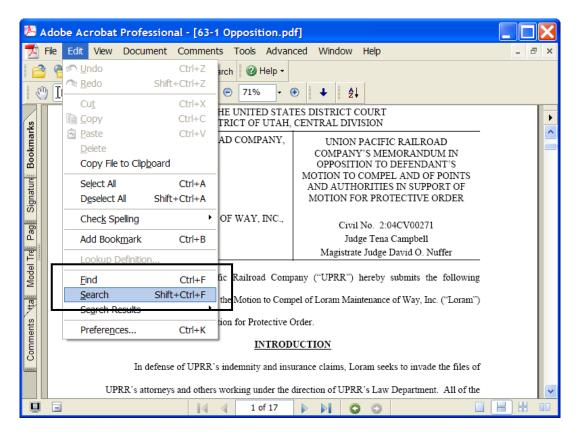
VIEW ALL creates a single comprehensive PDF document. DOWNLOAD ALL creates a Zip Folder.

Name convention:	[Docket No.] [Description] [(Related Motion Dkt. No.)]
Example:	101 Memorandum in Support (100)

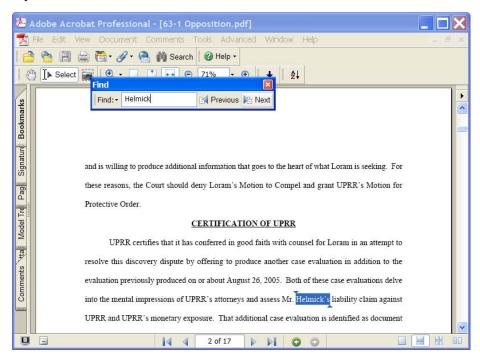
Searching PDF Documents

Acrobat has two powerful search tools.

Video Demonstrations: Find and Search in Acrobat.



FIND takes you to each successive instance of a word.

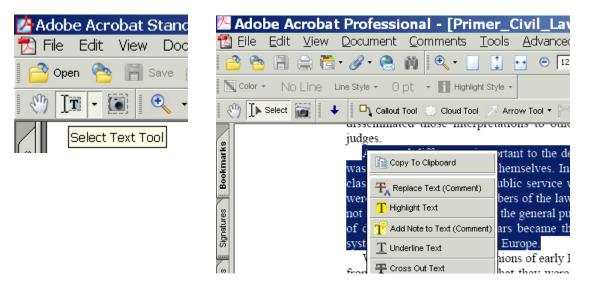


SEARCH shows a listing of all instances of a word in the document.

😕 Adobe Acrobat Professional - [63-1 Opposition.pdf]	
🛃 File Edit View Document Comments Tools Advanced Window Help .	- 8 ×
Image: Control of the second seco	
Strenger of the second sec	his fc

Copy and Paste from a PDF document into a Word Processor

Information from a PDF document may be used in other documents in several ways. If the PDF document is text based you may **copy and paste**, using the Text Select tool.



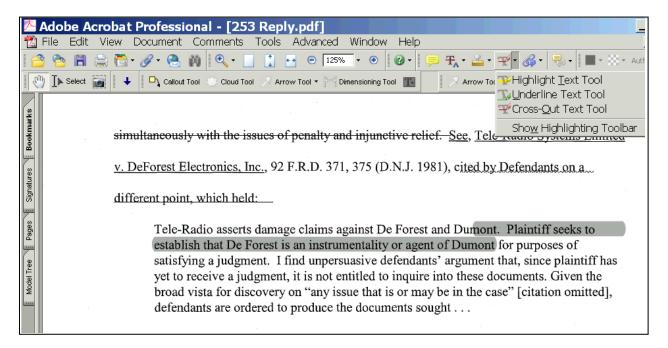
The text may be pasted into any word processor or email program.

🔮 Document1 - Microsoft Word	
Eile Edit View Insert Format Tools Table Window Help Ado	<u>b</u> e PD <mark>F Acro</mark> ba
D > 😂 🖬 🔒 💪 🙆 😂 🖤 🎎 X 🖻 🛍 🏈 - 🗠 - 🍓 😏 🗉] 🖪 🎫 🎻 🔍
· Mormal · Times New Roman · 12 · B I U ≡ ≡ ≡ ≡	∎ \$≣ • }≡ 🗄 🕸
A second difference, important to the development of the c was the nature of the jurists themselves. In Rome, jurists w citizens performing a public service without pay. In mediev were primarily teachers, members of the law faculties of th not from the nobility but from the general public. They gen of doctor. These legal scholars became the midwives in the system of law for an emerging Europe.¶	vere private, u val Italy they ne universities nerally carried

Annotate PDF Documents (in Acrobat Standard or Professional)

Acrobat Standard and Pro have tools to permit Highlighting, Underlining, and Strikethrough. PDF documents can be marked up as easily as paper documents.

Video Demonstration: Highlighting, Underlining, and Strikethrough



This lower screen shot shows color, which is user selected.

simultaneously with the issues of penalty and injunctive relief. See, Tele-Radio Systems Limited

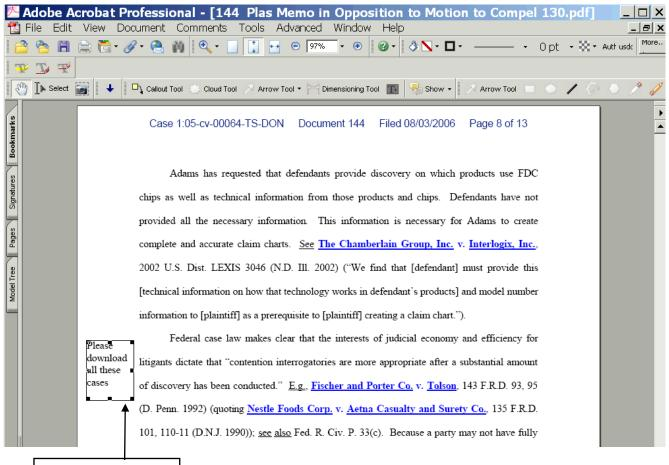
v. DeForest Electronics, Inc., 92 F.R.D. 371, 375 (D.N.J. 1981), cited by Defendants on a

different point, which held:

Tele-Radio asserts damage claims against De Forest and Dumont. Plaintiff seeks to establish that De Forest is an instrumentality or agent of Dumont for purposes of satisfying a judgment. I find unpersuasive defendants' argument that, since plaintiff has yet to receive a judgment, it is not entitled to inquire into these documents. Given the broad vista for discovery on "any issue that is or may be in the case" [citation omitted], defendants are ordered to produce the documents sought . . .

While reviewing documents, **text boxes** can hold margin notes. Video Demonstration: Text Box Annotation in Acrobat

🔼 Adobe	Acrobat Professional - [144	1 Plas Memo in Oppos	sition to Motion to Compel 130.p	df] _ 🗆 🗙
1 File Ec	lit View Document Comments	Tools Advanced Window	Help	_ @ ×
i 合 😤 i 🗄	। 🚍 📇 र 🖉 र 🤮 🏟 🔍 र 🛽	Commenting	🔞 🗸 📗 🗸 🙁 👻 Author: usdc 🔽 Keep tool selected	T T
Steler		Drawing Mark <u>u</u> ps	□\ Callou <u>t</u> Tool	
	🛪 📷 🖡 🕂 🗖 Callout Tool 🔅 Cloud Too	Ba <u>s</u> ic 🕨	🤪 ⊆loud Tool	
		Zoom •	₩Di <u>m</u> ensioning Tool	•
arks	Case 1:05-cv-0006	Advanced Editing	<u>∎</u> T+ Te <u>x</u> t Box Tool	▲
Bookmarks		Measuring	Arrow Tool	
Bo		Pr <u>i</u> nt Production		
	Adams has requ	Typewriter 🕨 🕨	Oval Tool	
mes	Adams has req	Object Data	/ Line Tool	
Signatures	chips as well as techni	cal information from those pro	Polygon Line Tool	
			Polygon Tool	
8	provided all the necess	ary information. This inform	🖉 Pe <u>n</u> cil Tool	
Pages	complete and accurate	claim charts. <u>See</u> The Chaml	🖉 Pencil <u>E</u> raser Tool	
		<u>300</u> <u>110</u> 01111	Hide Dra <u>w</u> ing Toolbar	
odel Tree	2002 U.S. Dist. LEXIS	5 3046 (N.D. III. 2002) ("We	Hide Drawing Markups Toolbar	
lodel	Itachnical information o	n how that technology works in	defendent's products] and model number	



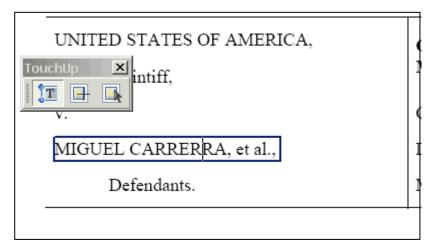
This is a text box

Touch Up Text (in Acrobat Standard or Professional)

Remember the advantage of PDF documents? – that they cannot be changed – not true! The Touch Up Text Tool lets you edit a PDF directly. Great for changing a date, case number or a word or two.

Before:	FOR THE DI	.
	UNITED STATES OF AMERICA,	
	Correct textual mistakes with this advanced tool. MIGUEL CARRERA, et al., Defendants.	I

After:

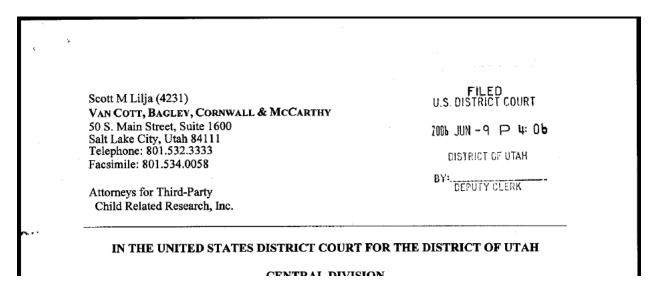


Know the Types of PDF Documents

The court cares what kind of PDF document you file.

Video Demonstration: Types of PDF Documents

Scanned PDF – large file, not searchable, no copying, no links, fuzzy

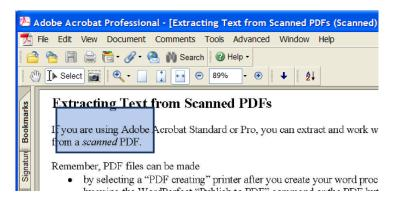


Text PDF - small file, searchable, copying, links, clear

Scott M Lil	
	, BAGLEY, CORNWALL & MCCARTHY
	Street, Suite 1600 City, Utah 84111
Telephone:	801.532.3333
	801.534.0058
Attorneys f	or Third-Party
	ted Research, Inc.

Convert Image PDF to Text PDF (in Acrobat Standard or Professional)

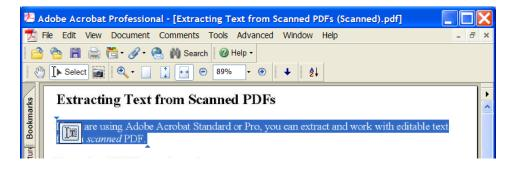
You are working with a PDF and find it is a scanned or image PDF. You need the text. But the Text Select Tool does nothing except draw a box.



Use the Optical Character Recognition tool in Acrobat Standard or Professional to get the text.

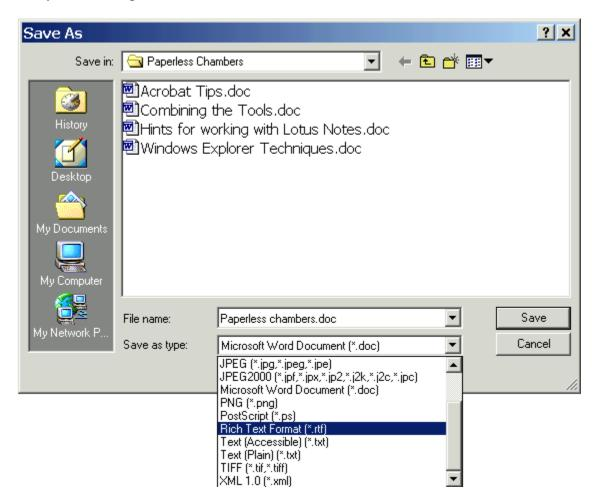
A 🖉	dobe	Acrob	oat I	rofession	al - [Extrac	ting T	ext from S	canned F	DFs (Sca	nned).pdf]	×	
🔁 F	File Ec	lit Vie	w	Document	Comments	Tools	Advanced	Window	Help	- 8	×	
1 🕋	1	8		🔗 Attach a	<u>F</u> ile							
	[▶ s	elect		_	ders & Footers ermark & <u>B</u> ac		i				_	
Bookmarks				∕∕ <u>D</u> igital Sig ♀ Se <u>c</u> urity	gnatures				Þ		•	
Bool		ou are		Recogniz	e Text Using	OCR			•	<u>S</u> tart		
	101	rom a sea	from a <i>scan</i>	Cers -	Compare	e Doc <u>u</u> ments.					Find First OCR Suspect	
Model Treis Pagis Signature	Rei	by W fre W	er, y s y u /or /or /or	Set Page Insert Pa Extract F Replace F Delete Pa Crop Pag	Pages Pages Iges			Shift Shift	ft+Ctrl+I t+Ctrl+D t+Ctrl+T	Find <u>A</u> I OCR Suspects processing document, or F button in Microsoft an search for text, and AS, selecting Microsoft e file (though formatting document is often		

The text can then be copied and pasted – and searched.

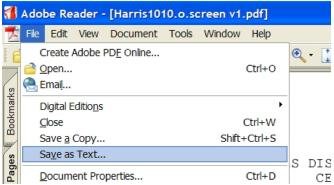


Save a PDF document in RTF format

You may save a PDF document in RTF (Rich Text Format) format resulting in a complete data file with all text in the document, though formatting may not be preserved. This file format can be opened by most word processors.

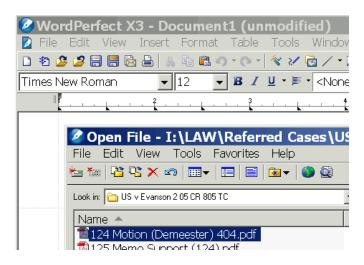


Even if you don't have Acrobat Standard or Professional, you can save from Acrobat Reader in text format.

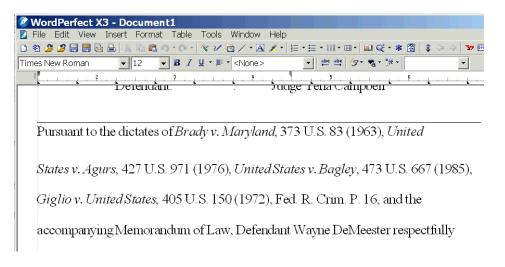


WordPerfect X3 Opens PDF Files

The latest version of WordPerfect will open PDF files. This is another way to get the text out of a PDF document.



Formatting will not be perfect, but the text will be there.



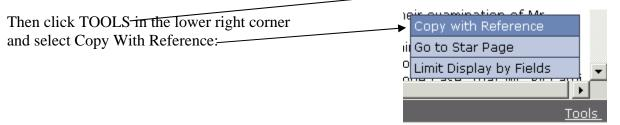
E-Research

To copy short segments from Westlaw

Video Demonstrations: Copying and pasting from Lexis Copying and pasting from Westlaw

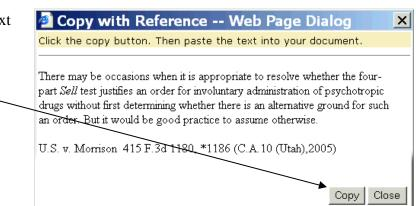
Find the text and select it:

Westlaw	MyWestlaw Research Trail Help 👳 (Sign Off)
Westlaw Business & News	Federal Government
Welcome Find	d&Print ⁰⁰⁰⁰ KeyCite Directory Court Docs Table of Contents KeySearch More
Result List Links for 5 Docs 415 F.3d 1180 Full Screen List Edit Search Locate in Result C Citing References available KeyCite Full History Citing References Direct History Graphical View) Citing References Citing References	C U.S. v. Morrison 415 F.3d 1180 C.A.10 (Utah),2005. Jul 19, 2005 (Approx. 5 pages) To be sure, regarding guilt. But disposition of the criminal charge against Defendant may well not produce such a result. As defense counsel pointed out to the magistrate judge, not only has a defense expert concluded that Defendant was entitled to an insanity defense, but the Bureau of Prisons evaluation was the same (although it recommended further evaluation if Defendant became competent to stand trial).
Monitor With KevCite Alert Full-Text Document Case Outline Petitions, Briefs & Filings	There may be occasions when it is appropriate to resolve whether the four-part <u>Sell</u> test justifies an order for involuntary administration of psychotropic drugs without first determining whether there is an alternative ground for such an order. But it would be good practice to assume otherwise. In this case, such an assumption would have been warranted, especially because *1187 of the particular relevance of information concerning Defendant's potential dangerousness arising from his mental illness. We vacate the district court's order and remand for further proceedings. On remand the district
Alc About ALR 1. Forcible Administration of Antipsychotic Medication to Pretrial DetaineesFederal Cases ALR	court should require the Government to proceed first under <u>Harper</u> , or explain why it chooses not to. If involuntary medication is not appropriate under <u>Harper</u> , the district court may then reconsider whether an involuntary-medication order is appropriate under <u>Sell</u> . III. CONCLUSION The order that Defendant be involuntarily medicated is VACATED and the case is REMANDED for further proceedings.
2. Nonconsensual treatment of involuntarily committed mentally ill	



A frame will pop up with the text and reference, and instructions:

Click COPY



and then	Wor	dPerfect 1	2 - I:\LAW\Referre	Paste Special	? ×
Paste Special	🔰 File	Edit View	Insert Format Table	Source: Unknown Source	ОК
_	D 🏝 😅	Undo	Ctrl+Z	As:	Cancel
Unformatted	← ⇒ [0	Redo	Ctrl+Shift+Z	Paste Rich Text Format	
Text to place	Times N	Undo/Red	lo History	Unformatted Text Unicode	Display As Icon
the text and	111110314	Cut	Ctrl+X	C Paste Link	Display As icon
reference		Copy	Ctrl+C	Result	1
into your		Paste	Ctrl+V	Inserts the contents of the clipboard into your document as Text without formatting.	
word		Paste Spe	cial	document as Text without formatting.	
processing					
document.					

There will be a little reformatting to do but the essential information is in place.

it is only after such a determination that "the defendant is subject to the provisions of section	
4246."10	
	Pasted data
There may be occasions when it is appropriate to resolve whether the four-part Sell test justifies	
an order for involuntary administration of <u>psychotropic</u> drugs without first determining whether	
there is an alternative ground for such an order. But it would be good practice to assume	
otherwise.	
U.S. v. Morrison 415 F.3d1180, *1186 (C.A.10 (Utah),2005)	

Downloading and Annotating Entire Cases

Why print from Westlaw or Lexis when storing your cases as e-research lets you copy and paste from those cases directly into your document? And you can even highlight and annotate these cases just like paper print outs.

Video Demonstrations: E-Research in Lexis E-Research in Westlaw

Find the case/statute/article you want in Westlaw.com

Westlaw		₩ <u>₩estlaw</u> <u>Research Tra</u>	<u>il</u> <u>Help</u> <u>©</u> Sign Off
Westlaw Business & News	Federal Government		
Welcome Find	&Print ⁰³⁰⁰ <u>KeyCite</u>	Directory Court Docs Table of Contents KeySearch	More 🗾
Result List Links for 5 Docs 415 F.3d 1180 Full Screen List Edit Search Locate in Result	C	U.S. v. Morrison 415 F.3d 1180 C.A.10 (Utah),2005, Jul 19, 2005 (Approx. 5 pages)	RINT PRINT CHARLES OTHER Download Fax Save on Westlaw Print Delivery Manager
C Citing References available KeyCite Full History Direct History (Graphical View) Citing References Monitor With KeyCite Alert Full-Text Document Case Outline Petitions, Briefs & Filings RecultsPlues	regarding guilt. But a result. As defens: concluded that Def was the same (alth stand trial). There may be occa order for involuntar an alternative grou case, such an assu relevance of inform illness. We vacate the dist	disposition of the criminal charge against Defendant may disposition of the criminal charge against Defendant may rendant was entitled to an insanity defense, but the Burer rough it recommended further evaluation if Defendant bec asions when it is appropriate to reserve whether the four- ry administration of psychotropic drugs without first deten nd for such an order. But it would be good practice to asi- mation would have been warranted, especially because * ration concerning Defendant's potential dangerousness ari- trict court's order and remand for further proceedings. On e the Gevernment to proceed first under <i>Harper</i> , or explai	well not produce such as a defense expert au of Prisons evaluation ame competent to part <u>sell</u> test justifies an mining whether there is sume otherwise. In this 1187 of the particular sing from his mental remand the district
	NOTHER		•

Let your cursor pass over the dron down means.

Select Download from the dropdown menu.

	🖂 EMAIL	V OTHER
	D	ownload
		Fax
	Save on	Westlaw
Print	Delivery	Manager
	Print	C

In the dialog that appears, click on Current Destination Properties. (Setting Properties only has to be done once for the rest of your research career.) /

	/
🖻 Print/Download Web Page Dialog	?)
Print	
Current Destination: Download to Disk (via WordPerfe	ect) Properties
	To change your destination settings, click Properties.
Range	Content
Search Result	• Complete result
Current document (415 F.3d 1180)	C First page
🗖 Include KeyCite:	O All pages containing terms
Text History	O Star Pages e.g., 194-196, 201
C Selected documentse.g., 1,3,5-7	O Synopsis and Digest
O All documents (5 documents)	
O Result List	🔽 Include KeyCite flags
C List of selected results e.g., 1,3,5-7	Include highlighted search terms
	Include summary page
	Add a note:
	<u> </u>
Send Request Cancel	
	West Reporter Image (PDF)

In the dialog that appears, select

- 1. The name of your word processor (Word Perfect if you work for the courts and MS Word if you work anywhere else in the entire world)
- 2. Single Column (important for readability on the screen)
- 3. Save these selections as my default destinations

(These three steps are set as your future preferences – you won't have to change them again.)

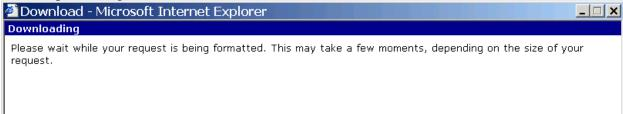
File Format: Attached download forr	nat: WordPerfect 💌		
Delivery Format: © Dual column (compo	ed/book-style)		
 Single column (comp 			
C Full-width			
	as my default destinat	ion secongs	

Click Save

Deselect "Include a Summary Page"

	🖉 Print/Download Web Page Dialog	<u>? ×</u>
	Print	▲
	Current Destination: Download to Disk (via WordPerfect	Properties
		To change your destination settings, click Properties.
	Range	Content
	Search Result	
	Current document (415, 3d 1180)	C First page
	🗖 Include KeyCite:	C All pages containing terms
	Text History	© Star Pagese.g., 194-196, 201
	C Selected documents e.g., 3,5-7	C Synopsis and Digest
	O All documents (5 documents)	
	O Result List	🔽 Include KeyCite flags
	C List of selected results e.g., 1,3,5-7	Include highlighted search terms
		Include summary page
		Add a note:
Click "Send Request"		× · · · · · · · · · · · · · · · · · · ·
-		
	Send Request Cancel	
		West Reporter Image (PDF)
		▼

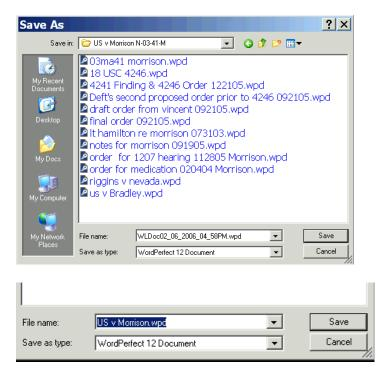
You will see a "processing" notice:



Then in the File Download box, click SAVE

File Do	ownload 🛛 🕺
?	Some files can harm your computer. If the file information below looks suspicious, or you do not fully trust the source, do not open or save this file.
	File name:LDoc10_15_2004_05_41PM.wpd
	File type: WordPerfect 12 Document
	From: print.westlaw.com
	Would you like to open the file or save it to your computer?
	QpenCancelMore Info
	Always ask before opening this type of file

Navigate to the folder where you want to save the document:



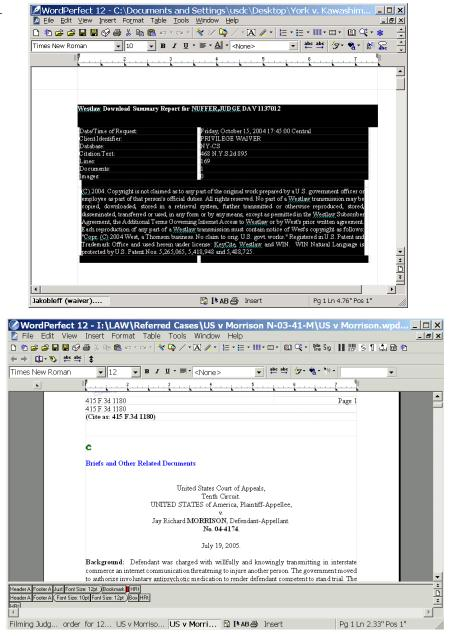
Name the document something sensible! The Westlaw proposed name is NOT helpful.

After the document SAVES

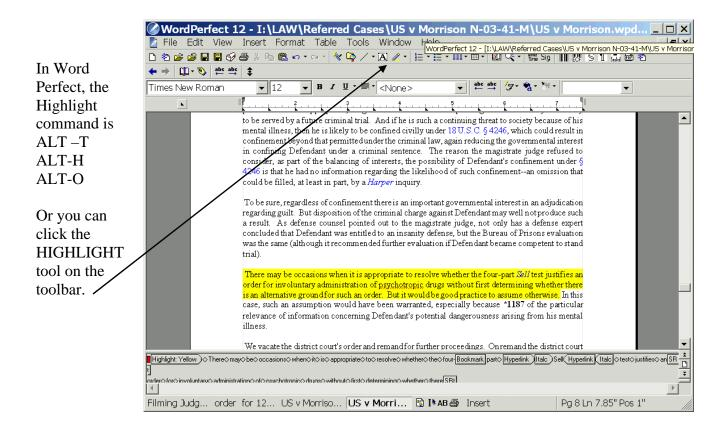


Click OPEN

If you see a summary page one – you don't need it – select and delete all the data on that page.



When the actual document is on the first page, CONTROL S to SAVE again. Now, as you work through the document (notice how nice it is to read in one column format) you can highlight as you go, and this is in your permanent record.



In Word, choose VIEW TOOLBARS REVIEWING TOOLBAR and use the highlighter tool:

🖾 Document2 - Microsoft Word
Eile Edit View Insert Format Tools Table Window Help
📔 🍃 🖆 🖬 Save As 🎒 🖪 🤻 🐇 🗈 🛍 🚿 🛩 - 🖙 🍓 🎛 🗔 📰 🐼 💷 🖓 🗸 - 🖓
Normal ▼ Times New Roman ▼ 12 ▼ B I U 国家国目目目目目目目目目目目目目目目目目目目目目目目目目目目目目目目目目目
) 🖆 🖆 🏜 🍅 🍃 🍃 🎓 🎓 🖉 🖉 🖗 🖉 -
• • • • • • • • • • • • • • • • • • •
Highlight (Yellow)
-
19
10
However, it simply cannot be said that plaintiff has placed her privileged communications with
her-present-attorney-in-issue,-or-that-discovery-of-such-communications-is-required-to-enable-
defendants to assert a defense or to prosecute their third-party claim To conclude otherwise
would-render-the-privilege-illusory-in-all-legal-malpractice-actions:-the-former-attorney-could,-
merely by virtue of asserting a third-party claim for contribution against the present attorney,
effectively invade the privilege in every case.
□ Draw + 🔓 🕼 AutoShapes + 🔪 🔪 🔿 🔛 🖉 📲 🕵 🤌 + 🚄 + 📥 + ≡ 📰 🚍 💣 +
Page 1 Sec 1 1/1 At 1" Ln 1 Col 10 REC TRK EXT OVR English (U.S 😡

Create Documents in the Best Way

Use Hyperlinks to Cited Authorities

Include hyperlinks to authorities cited in your memoranda by using <u>WestCiteLink</u> or <u>LexLink</u>, part of <u>LexisNexis Citation Tools 2003</u>. See a <u>sample document with hyperlinks</u>. <u>Another sample</u>. <u>Another sample</u> with a table of contents. <u>Sample document with Lexis links</u>. Click on a link in the sample documents or on blue text below in this sample to see how hyperlinks make it easy to find cases, statutes and rules.

The United States of America filed a petition to enforce its May 19, 2005 IRS Summons ("the

Summons") pursuant to 26 U.S.C. §§ 7402(b) and 7604(a). Judge Stewart issued an Order to Show

Cause on January 25, 2006, which referred this matter to the undersigned under 28 U.S.C. §

636(b)(3). United States v. Jones, 581 F.2d 816, 817 (10th Cir. 1978) (referring IRS summons

enforcement to magistrate judehttp://www.westlaw.com/find/default.wl?rs=CLWP3.0&vr=2.0&cite=581+F.2d+816

The tool to create research hyperlinks for Microsoft Word or WordPerfect is free. The person viewing the document incurs Westlaw or Lexis charges. The court has Westlaw and Lexis access. An April 2006 survey of judges' chambers indicates both are used, but Westlaw use is predominant.

Watch a video presentation about hyperlinks to cited authorities. (requires Flash player).

Use Tables of Contents in Long Documents

🖺 order_032806.doc -	Microsoft Word			
	Format <u>T</u> ools T <u>a</u> ble <u>Wi</u> ndow <u>H</u> elp Ado <u>b</u> e PDF			
	- 102			
	New Roman ▼ 12 ▼ B I U E E E E E			
		<u> </u>		
	Table of Contents			
· ·				
Background		1		
ition History		······································		
- tory				
· ion – Dr. Gummo	w			
^ . timonv			•	
			* 0	
		······································	¥	
Draw 🔹 🔓 AutoShapes 🕶	🔪 🔪 🗆 🔿 📲 🖬 🐗 🛟 💁 🗸 🖌	· 🛓 • = = 🛱 🖬 🗊 🖡		
Page - 2 - Sec 1	2/30 At 2.4" Ln 4 Col 26 REC TRK EXT	OVR English (U.S	.::	
-	the second s			
	s3[1].pdf - Adobe Acrobat Professional	-		
and the second s	s3[1].pdf - Adobe Acrobat Professional Document Comments Forms Tools	Advanced Window Help		
File Edit View		Advanced Window Help		·
File Edit View	Document Comments Forms Tools		0 /	•
File Edit View	Document Comments Forms Tools	Find	0 🥖	•
File Edit View	Document Comments Forms Tools 2 / 30 🕀 Text Edits • 🚢 • 🎢 🔍	Find	0 🥖	•
File Edit View	Document Comments Forms Tools 2 / 30 🕀 Text Edits • 🚢 • 🎢 🔍	Find	0 🥖	•
File Edit View	Document Comments Forms Tools 2 / 30 🕀 Text Edits • 🚢 • 🎢 🔍	Find	0 /	•
File Edit View	Document Comments Forms Tools 2 / 30 🕀 Text Edits • 🚢 • 🎢 🔍	Table of Contents	0 🥖	ب ج::: Show ۲
File Edit View	Document Comments Forms Tools 2 / 30 Text Edits • • • • • • • • • • • • • • • • • • • • • • • •	Table of Contents	0 🥖	₽
File Edit View	Document Comments Forms Tools 2 / 30 Text Edits • • • • • • • • 75% • Procedural History Mr. Moon's Background Mr. Moon's Background	Table of Contents	0 /	Ţ
File Edit View	Document Comments Forms Tools 2 / 30 Text Edits • • • • • <td>Table of Contents</td> <td>o 🧪 anges to</td> <td>Ţ</td>	Table of Contents	o 🧪 anges to	Ţ
File Edit View	Document Comments Forms Tools 2 / 30 Text Edits • • • • • • • • • 75% • Procedural History Mr. Moon's Background Early Evaluation History Medical History	Table of Contents The cursor cha a hand to show is a hyperlink.	anges to v that this	Ţ
File Edit View	Document Comments Forms Tools 2 / 30 Text Edits • • • • • <td>Table of Contents The cursor chas a hand to show is a hyperlink.</td> <td>anges to v that this</td> <td></td>	Table of Contents The cursor chas a hand to show is a hyperlink.	anges to v that this	
File Edit View	Document Comments Forms Tools 2 / 30 Text Edits • • • • • <td>Table of Contents The cursor chas a hand to show is a hyperlink.</td> <td>anges to v that this</td> <td>ך ר י י י י י י י י י י י י י י י י י י</td>	Table of Contents The cursor chas a hand to show is a hyperlink.	anges to v that this	ך ר י י י י י י י י י י י י י י י י י י
File Edit View	Document Comments Forms Tools 2 / 30 Text Edits • • • • • • • • • 75% • Procedural History Mr. Moon's Background Early Evaluation History Medical History	Table of Contents The cursor char a hand to show is a hyperlink.	o 🥖 anges to v that this	•
File Edit View	Document Comments Forms Tools 2 / 30 Text Edits • • • • • • • • • • • • • • • • • • • • • • • • • • • • • • • • • • • • • • • • • Procedural History … … … Mr. Moon's Background … … … Early Evaluation History … … … Medical History … … … Last Evaluation – Dr. Gummow … … … Hearing Testimony … … … …	Table of Contents The cursor cha a hand to show is a hyperlink.	anges to v that this	• • • • • • • • • • • • • • • • • • •

The links in this Microsoft Word table of contents can be preserved in Adobe Acrobat.

Make Bookmarks for Exhibits and Show the Bookmarks Panel

This PDF document was created using an outline, so there are bookmarks embedded in the PDF – and bookmarks have been created for Exhibits – and the document properties were set so the bookmarks panel shows when it is opened.

Ľ	Bookmarks ×	Case 2:07-cv-00037-TC-DN Document 742 Filed 02/11/2008 Page 11 of 11
	💼 📑 🔄 Options 🕶	
	WideBand's Other 🔺 Owners Who Are	EXHIBITS
	- B. ClearOne	REPLY IN SUPPORT OF MOTION TO COMPEL AGAINST WIDEBAND DEFENDANTS
	Should Be Allowed to Discover	Exhibit A: Retail Experts Consulting & Ment., Inc., Premium Retail Servs., Inc., No. 05C6337, 2006 WL 1719564 (N.D. III, June 15, 2006).
?	WideBand's Employees and	Exhibit B: Flying J Inc. v. TA Operating Co., No. 1:06cv30 TC, 2007 WL 2220584 (D. Utah July 30, 2007).
	C. It is Troubling	Exhibit C: <u>4.M. ex. rel. Convervator v. Burr, No. 07-4040-MLB, 2007 WL 4180396</u> (D. Kan. Nov. 21, 2007).
	That,WideBand Defendants Have	
	Faileգֆթ Produce Any	Document Properties
	II. WIDEB系術 DEFENDANTS	Description Security Fonts Initial View Custom Advanced
		Layout and Magnification
	PRODUCE THE	Navigation tab: Bookmarks Panel and Page 🚽
	III. WIDEBAND DEFENDANTS	Page Only Page layout: Bookmarks Papel and Page
	SHOULD BE COMPELLED TO	Pages Panel and Page
		Magnification: Attachments Panel and Page Layers Panel and Page
	Exhibits	Open to page: 1 of 36
Ø	Experts v. Premium Retail	Window Options
	Exhibit B - Flying J	🔲 Resize window to initial page
79		Center window on screen

Use Document-To-Document Hyperlinks

CM/ECF versions 3.1 and later enable document-to-document hyperlinks. That is, any document in a CM/ECF record can contain a hyperlink to any other document in the CM/ECF record in any court. Documents filed may contain hyperlinks to other documents filed simultaneously, so a memorandum may contain links to a concurrently filed declaration or a previously filed exhibit.

The following document excerpt contains research hyperlinks *and* a link to document 40 in the same case file.

•••

More information on cross-document hyperlinks, including a video demonstration and written procedure outline is available at http://www.utd.uscourts.gov/cmecf/ecfpage.html.

¹⁰ Union Pacific's Memorandum in Support of Motion for Sanctions for Spoliation of Evidence and for Summary Judgment (Supporting Memorandum) at 6, docket 10, 40, filed January 15, 2008.

¹¹ Id. at 5 (quoting Phillips v. CSX Transp., Inc., 190 F.3d 285, 288 (4th Cir. 1999)).

¹² Id. (quoting Texas & Pac. Ry. Co. v. Griffith, 265 F.2d 489, 492, 493 (5th Cir. 1959)).

Use PDF Conversion to Preserve Links

When you have prepared a document with hyperlinks to research services or with a Table of Contents, make sure the document is converted to PDF format in a way that preserves the hyperlinks. Even if hyperlinks are present in a word processing document, they may not converted into PDF format when the document is prepared for filing. This may result from using a PDF converter that cannot convert hyperlinks or from improper settings on a PDF converter. The PDF document created improperly may contains blue text and underlines that signal links, but lack operative links.

In Microsoft Word, the Adobe PDF printer will **not** convert hyperlinks.

Print		<u>?</u> ×
Printer <u>N</u> ame: Status:	Adobe PDF	Properties Find Printer
Type: Where: Comment:	Adobe PDF Converter My Documents	Find Printer
	page C Selection numbers and/or page ranges y commas. For example, 1,3,5–12	
Print <u>w</u> hat: P <u>r</u> int:	Document All pages in range	Zoom Pages per sheet: 1 page 💌 Scale to paper size: No Scaling 💌
Options	J	OK Close

Instead, use the special Adobe PDF menu or toolbar buttons to convert Word documents to PDF with hyperlinks.

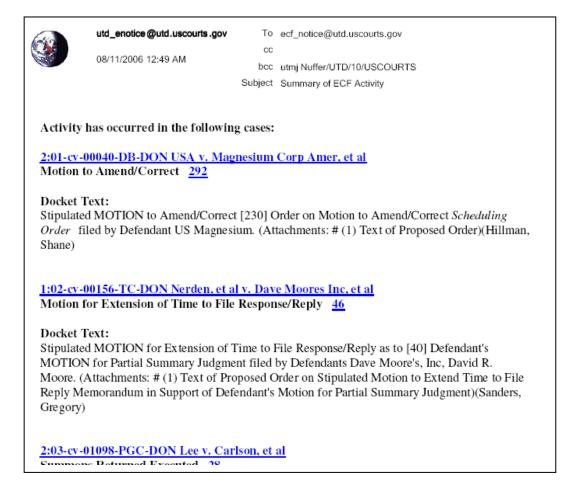
🚰 Document1 - Microsoft Word	
Eile Edit View Insert Format Tools Table Window Help Ac	dobe PDF Acrobat Comments Type a question for
i 🗅 🔸 🖻 🖬 🖬 📮 🖸 🖓 🗐 🗇 🖤 🛝 i X 🖦 🏝 🕩 🕫 - 🔍 - i 🎕 🔁	<u>C</u> onvert to Adobe PDF
4 Normal	Convert to Adobe PDF and EMail
L 72 · · · · · 36 · · · · · · 36 · · · · · ·	Convert to Adobe PDF and Send for Review
	Change Conversion Settings

In WordPerfect, the Publish to PDF settings must be set to convert hyperlinks and bookmarks.

 Include hyperlinks Generate bookmarks 	On start, display: Page Only	C Bookmarks
denerate bookingiks	C Full Screen	* Dooranders

How it Looks from the Chambers Point of View

Summary NEF

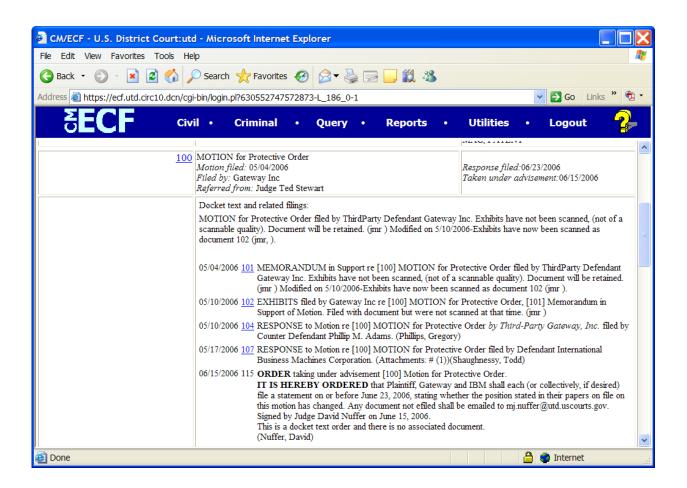


Many chambers receive a *summary* Notice of Electronic Filing. It is generated in the early morning hours and includes a summary notice of all filings from the prior day.

Implications:

Chambers may not know about a filing until the next morning. Chambers may not know more than you include in your docket text. Only the types of relief you request will show on the docket text and title.

The Motions Report



The motions report is a key action tool for chambers. All documents related to a motion show on the report, with docket text and hyperlinks.

Implications:

- If you don't file a document as a motion (i.e., as a request or stipulation), neither it nor any related documents will show on a motion report.
- If you don't link a document to a motion, the document you file will not show on a motion report.
- If you don't select multiple forms of relief when filing, the court may not be aware of your requested relief. There is also a barrier to granting relief because CM/ECF shows no motion for that specific relief.

Select All the Right Forms of Relief

Unsure what event to use? Try the search button on the blue bar. It will bring up all events containing the word that you enter.



For example, click Search, and enter "dismiss", and the search will return all events that contain the word "dismiss."

The search results are all hyperlinks to start the event filing sequence:

SECF civil - Criminal	<u>Q</u> uery	Reports	<u>U</u> tilities	<u>S</u> earch	Logout	3
Search results for 'dismiss'		Search Menu	is and Events			× •
12 events found						
		dismiss			Search	
Civil Events → Motions						
						E
Dismiss Dismiss						
Dismiss Case as Frivolous Dismiss/Lack of Jurisdiction						
Dismiss/Lack of Prosecution						
Civil Events → Notices						
Civil Events \rightarrow Nouces						
Notice of Voluntary Dismissal						
Civil Events \rightarrow Other Documents						
Stipulation of Dismissal						

Alternatively, go to the Motions page and type in the word you want to find.

Select ALL forms of relief requested in your motion.

	Start typing to fin	id another ev
Available Events (click to sele	ct events)	
Seal Seal Case Seal Document Service by Publication Service of Pleadings Service of Process Set Aside Set Aside Default Set Aside Default Set Aside Forfeiture Set Aside Judgment Set Aside Verdict Settlement Sever		A III
Show Cause		
Stay		+
Selected Events (click to re	move events)	
Expedite Protective Order		

Clearly Identify Exhibits

When including attachments,

SECF Civil • Criminal • Query • Reports • Utilities • Logout 🤧					
Responses, Replies and Other Motion Related Documents 2:05-cv-00805-PGC Hajivandi et al v. Sears Roebuck & Co et al					
Select one or more attachments.					
1) Enter the pdf document that contains attachment (for example: C:\appendix.pdf).					
Filename					
I:\LAWAdministrative\CM ECF\Privacy\cr Browse					
2) At your option, select a document category, enter a description, and select a type.					
Category Description					
Only use the Use DESCRIPTION -					
CATEGORY if it descriptions may go up					
is truly appropriate to 255 characters!					

Good DESCRIPTIONS make documents accessible

C M	ECF civ	ril • (ΔU	ECF ·	Civil •	Criminal
Documen	t Selection Ment			nt Selection Menu e document you wish to	o view.	.
Select the	e document you wish to v	view.	Part	Description		
			1	Main Document	18 pag	es
Part	Description		2	Exhibit A - Patent	16 pag	jes
<u>1</u>	Main Document	15 pages	<u>3</u>	Exhibit B - Sevea Brochure	7 page	s
2		3 pages	<u>4</u>	Exhibit C - Activ Ins	st 5 page	·s
<u>3</u>		10 pages		Sheet	5 page	5
<u>4</u>		6 pages	5	Exhibit D - Photo Sample Product	2 page	s
<u>5</u>		6 pages	<u>6</u>	Exhibit E - Photo Sevea Pamphlet	8 page	s
<u>6</u>		6 pages	2	Exhibit F - Photo ACA	35 pag	jes
7		6 pages	<u>8</u>	Exhibit G - Email to	2	
<u>8</u>		8 pages		Plaintiff	3 page	s